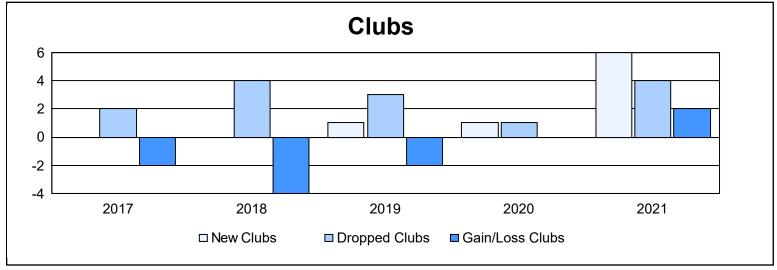
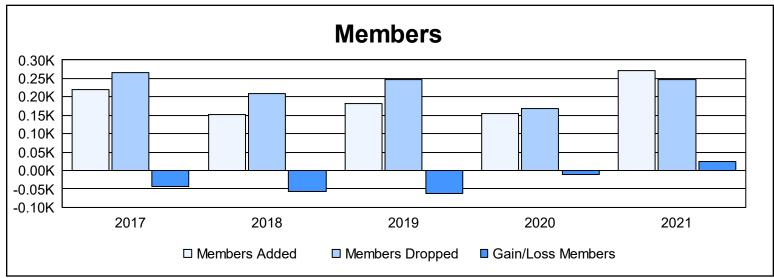
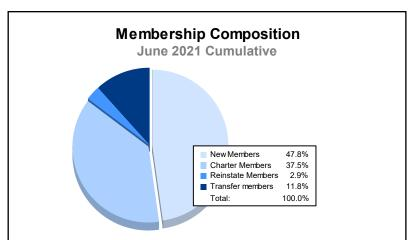
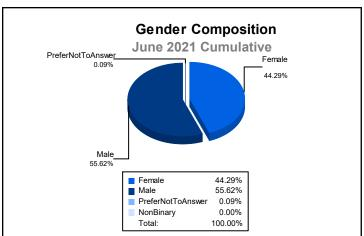
District 201Q2 As of June 2021 Cumulative

Year	New Clubs	Dropped Clubs	Gain/ Loss Clubs	New Members	Charter Members	Reinstate Members	Transfer Members	Total Member Added	Total Members Dropped	Gain/ Loss Members
2016-2017	0	2	-2	195	4	7	15	221	265	-44
2017-2018	0	4	-4	132	2	2	17	153	209	-56
2018-2019	1	3	-2	131	27	8	17	183	246	-63
2019-2020	1	1	0	83	17	35	20	155	167	-12
2020-2021	6	4	2	130	102	8	32	272	247	25
Average	2	3	-1	134	30	12	20	197	227	-30









MBR0065 Page 2 of 2 8/17/2021 9:41:23AM